

Set 2 and 3 Speed Sounds

These are the next sets of sounds that children are taught in the RWI programme.

Children are taught the sounds in the following order together with the rhymes, to help children remember them for blending and also for spelling.

The children are reminded of these rhymes, every time they write in class to help support spellings.

To find more information about spellings, head to the spellings page.


Set <mark>2</mark> Speed	Rhyme	Set <mark>3</mark> Speed Sounds and	
Sounds	,	rhymes	
ay	may I pl ay	a-e: make a cake	ai: snail in the rain
ee	what can you see	ea: cup of tea	e: he me we she be
igh	fly h igh	i-e: nice smile	
ow	blow the snow	o-e: phone home	oa: goat in a boat
oo	poo at the zoo	u-e: huge brute	ew: chew the stew
00	look at a book		
ar	st ar t the c ar		
or	shut the do or	aw : yawn at dawn	
air	that's not f air	are: share and care	2
ir	whirl and twirl	ur : nurse for a purse	er : a better letter
ou	shout it out	ow: brown cow	
оу	t oy to enj oy	oi: spoil the boy	
		ire: fire fire!	
		ear: hear with your	
		ear	
		ure: sure it's pure?	
		tion: Pay attention, it's a celebration	
		cious/tious: Scrumptious, delicious	

Children will also use pictures for each sound, to help recognise them.

Set 2 Speed Sounds



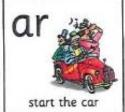























Set 3 Speed Sounds













